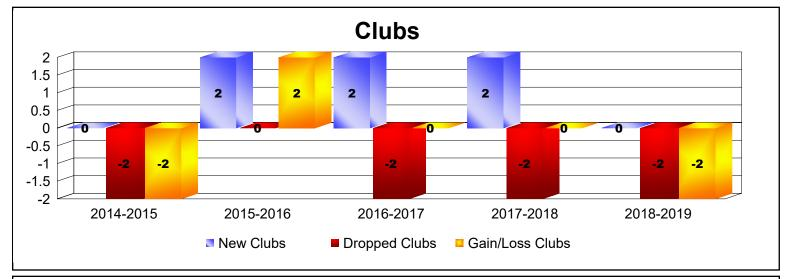
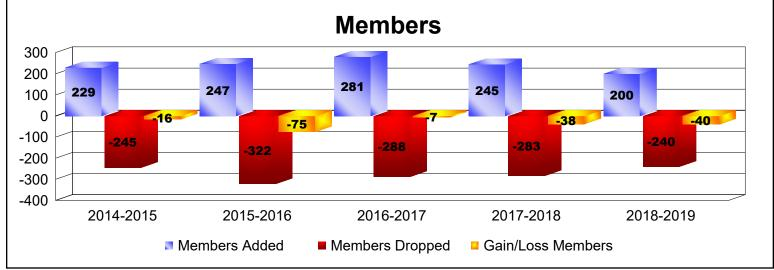
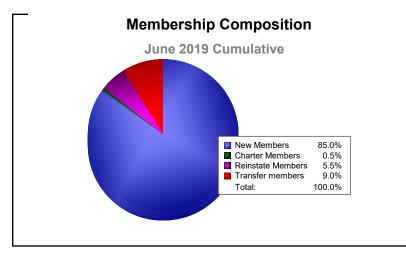
District 103 S

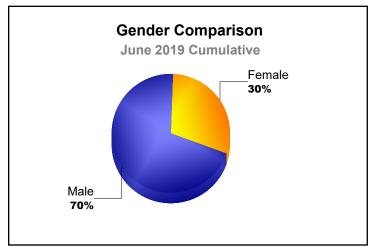
As of June 2019 Cumulative

Year	New Clubs	Dropped Clubs	Gain/ Loss Clubs	New Members	Charter Members	Reinstate Members	Transfer Members	Total Member Added	Total Members Dropped	Gain/ Loss Members
2014-2015	0	-2	-2	197	0	9	23	229	-245	-16
2015-2016	2	0	2	166	47	9	25	247	-322	-75
2016-2017	2	-2	0	194	48	9	30	281	-288	-7
2017-2018	2	-2	0	156	51	9	29	245	-283	-38
2018-2019	0	-2	-2	170	1	11	18	200	-240	-40
Average	1	-2	0	177	29	9	25	240	-276	-35









MBR0065 Page 1 of 1 10/23/2019 1:29:17PM